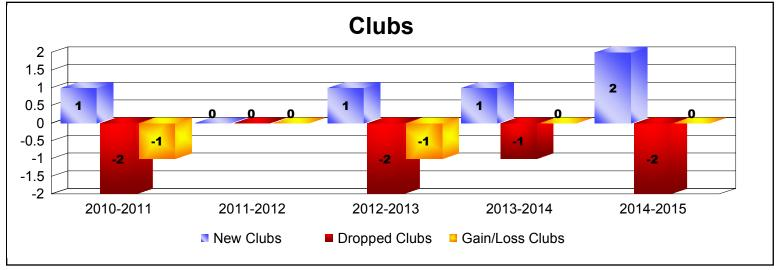
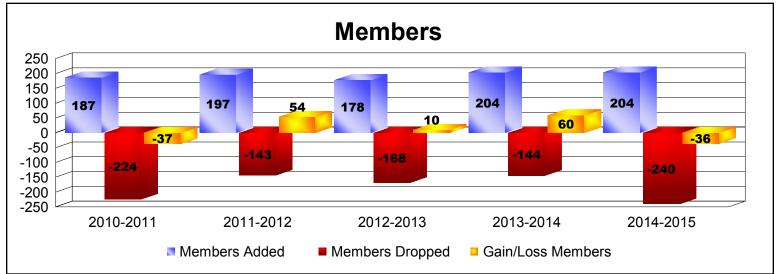
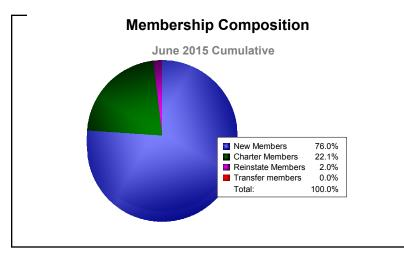
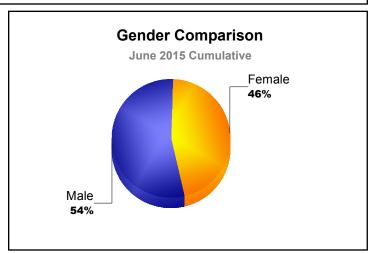
District R 1 As of June 2015 Cumulative

Year	New Clubs	Dropped Clubs	Gain/ Loss Clubs	New Members	Charter Members	Reinstate Members	Transfer Members	Total Member Added	Total Members Dropped	Gain/ Loss Members
2010-2011	1	-2	-1	143	22	22	0	187	-224	-37
2011-2012	0	0	0	183	0	12	2	197	-143	54
2012-2013	1	-2	-1	144	28	3	3	178	-168	10
2013-2014	1	-1	0	150	23	26	5	204	-144	60
2014-2015	2	-2	0	155	45	4	0	204	-240	-36
Average	1	-1	0	155	24	13	2	194	-184	10









MBR0065 Page 1 of 1 7/23/2015 9:08:27AM